

Market Movement from 31st Mar 2025 to 05th Apr 2025.

- The global markets were shaken by the tariff bomb, resulting in a bloodbath across both equity and commodity markets. The New York futures followed suit, hitting a limit down on Thursday. Although there was a recovery from limite down on Friday, the market has now entered a low sixty zone. The New York May futures closed the week with a week-on-week loss of 354 points.
- Although export sales were lower, shipments remained robust.
- In the latest U. S. Export Sales Report for the week ending 27-Mar-2025, U.S. cotton export sales showed steady activity. Net sales for the 2024-2025 marketing year totaled 1,37,700 running bales, including 1,29,100 bales of Upland cotton and 8,600 bales of Pima cotton. Shipments were strong, with 3,93,800 bales of Upland and 14,400 bales of Pima exported during the week. For the 2025-2026 marketing year, forward sales reached 40,700 bales, comprising 40,000 bales of Upland and 700 bales of Pima.



U. S. Export Sales	Running Bales (494 lbs)	Statical Bales (480 lbs)	Target	Remaining RB	Remaining SB	Require SB average per week	Require RB average per week
Commitments	1,08,20,859	1,11,36,467	1,10,00,000	-1,32,600	-1,36,467	-8,027	-7,800
Shipments	66,60,652	68,54,921	1,10,00,000	40,27,607	41,45,079	2,43,828	2,36,918

- The Gujcot Spot Rate showed moderate fluctuations. It opened on Monday at ₹53,750, slightly increased to ₹53,850 on Tuesday, and continued the upward trend to ₹54,050 on Wednesday. On Thursday, it saw a minor dip to ₹54,000 before falling more noticeably to ₹53,650 on Friday. The rate for Saturday was ₹53,600, concluding a week marked by slight volatility in cotton prices.
- The Indian physical market saw a slight decline, but it did not follow the back-to-back trend seen in the New York futures market. There is strong demand in CCI, as CCI sold a large quantity this week.
- Indian cotton basis have risen significantly due to a sharp decline in New York futures, a strong Indian rupee, and stability in the domestic physical market. As a result, the Indian basis has surged to around 1,211–1,693 points over the New York futures.



- A higher basis will allow for increased cotton imports.
- During this week, the Indian basis remained between 1,211 and 1,693.
- Indian mills are struggling to find buyers abroad because Indian cotton is costlier compared to that of rival countries.
- This week, the USD-INR exchange rate showed minor fluctuations, starting at 85.47 on both Monday and Tuesday, rising slightly to 85.50 on Wednesday. It then declined to 85.43 on Thursday and further dropped to 85.23 by Friday, indicating a slight overall depreciation of the USD against the INR over the week.
- Watch out for next week it's likely to be volatile again, with all the macroeconomic uncertainties, China's potential retaliation, and a wave of new developments.
- Hope for best



Global

US Weekly Export Sales

- Net sales of UPLAND totaling 1,29,100 RB for 2024-2025 were up 53 percent from the previous week, but down 26 percent from the prior 4-week average. Increases primarily for Vietnam (88,600 including 8,900 RB switched from China, 1,700 RB switched from Hong Kong, and 300 RB switched from South Korea), Turkey (21,700 RB, including decreases of 500 RB), Pakistan (21,000 RB, including 1,300 RB switched from China decreases of 400 RB), Thailand (7,600 RB), and Bangladesh (7,500 RB, including 500 RB switched from Vietnam), were offset by reductions primarily for China (21,300 RB), Mexico (4,200 RB), India (2,000 RB), Hong Kong (1,800 RB), and South Korea (400 RB).
- Net UPLAND sales of 40,000 RB for 2025
 2026 were primarily for Mexico (27,100 RB), Guatemala (5,300 RB), Turkey (3,300 RB), and India (2,600 RB).
- UPLAND Exports of 3,93,800 RB were unchanged from the previous week, but up 6 percent from the prior 4-week average. The destinations were primarily to Vietnam (1,20,000 RB), Turkey (76,700 RB), Pakistan (63,600 RB), Bangladesh (22,700 RB), and Mexico (16,400 RB).
- Net sales of PIMA totaling 8,500 RB for 2024-2025 were down 57 percent from the previous week and 45 percent from the prior 4-week average. Increases were primarily for India (2,700 RB), Egypt (2,600 RB), Pakistan (1,700 RB), Bangladesh (400 RB), and Thailand (400 RB).
- Total net PIMA sales of 700 RB for 2025-2026 were for Egypt.
- PIMA Exports of 14,400 RB were up 21 percent from the previous week and 46 percent from the prior 4-week average. The destinations were primarily to India (4,900 RB), Peru (2,800 RB), China (2,400 RB), Vietnam (2,200 RB), and Pakistan (700 RB).

US Export Sales	27-Mar-2025			
Marketing Year 2024-25				
Upland Gross Sales	1,53,800			
Cancellation	24,700			
Net Upland Sales	1,29,100			
PIMA Gross Sales	8,600			
Cancellation	0			
Net PIMA Sales	8,600			
Total Gross Sales	1,62,400			
Total Cancellation	24,700			
Total Net Sales	1,37,700			
Shipme	ents			
UPLAND	3,93,800			
PIMA	14,400			
Total Shipment	4,08,200			
Marketing Ye	ar 2025-26			
Net Upland Sales	40,000			
Net PIMA Sales	700			
Total Net Sales	40,700			
All Figures in US	Running Bale			



Gujarat Spot Rate Weekly Changes						
Variety	Staple	Mic.	29-03-2025	05-04-2025	Change	Change (in Per.)
	Length				W/W	W/W
Shankar 6	29mm	3.8	53,750	53,600	-150	-0.28%
V-797	V-797 13% Trash		36,700	36,300	-400	-1.10%
MCX Spot Rate			53,500	53,740	240	0.45%
USD-INR Exch	nange		85.47	85.23	-0.24	-0.28%

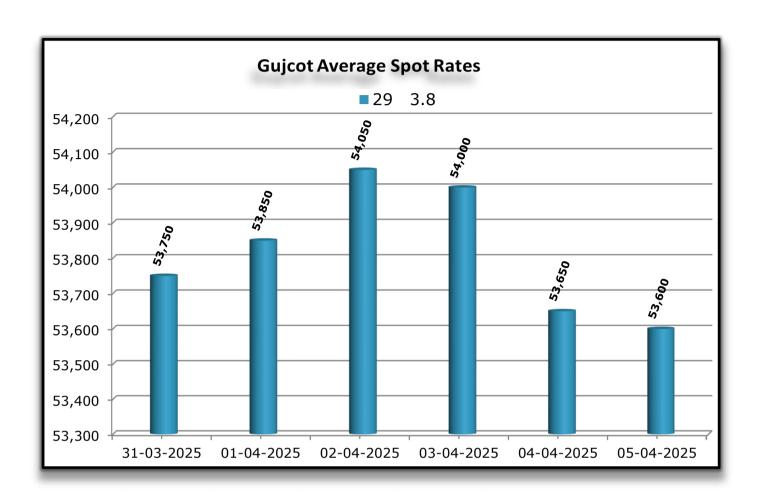
	Average Rate of Last week						
Mariat.		200	Price Range		A 016 Da		
Variety	Staple Length	Mic.	Low	High	Average Of 6 Days		
Shankar 6	29	3.8	53,600	54,050	53,817		
Shankar 6	28.5	3.7	No Quote	No Quote	No Quote		
Shankar 6	28	3.6	No Quote	No Quote	No Quote		
Shankar 6	27	3.2	No Quote	No Quote	No Quote		
Shankar 6	26	3.0	No Quote	No Quote	No Quote		
V-797	V-797 13% Trash			36,850	36,408		
M	MCX Spot Rate			53,940	53,730		
USD	USD Exchange Rate			85.50	85.39		

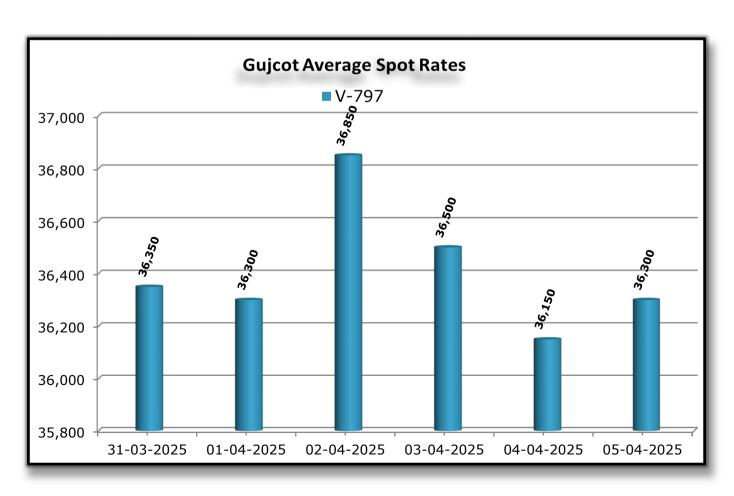
Rate Of Last Week						
Date	29 3.8	V-797	MCX Spot Rate	USD-INR Exchange		
31-03-2025	53,750	36,350	53,500	85.47		
01-04-2025	53,850	36,300	53,620	85.47		
02-04-2025	54,050	36,850	53,840	85.50		
03-04-2025	54,000	36,500	53,940	85.43		
04-04-2025	53,650	36,150	53,740	85.23		
05-04-2025	53,600	36,300	53,740	85.23		



WEEKLY REPORT

05-Apr-2025

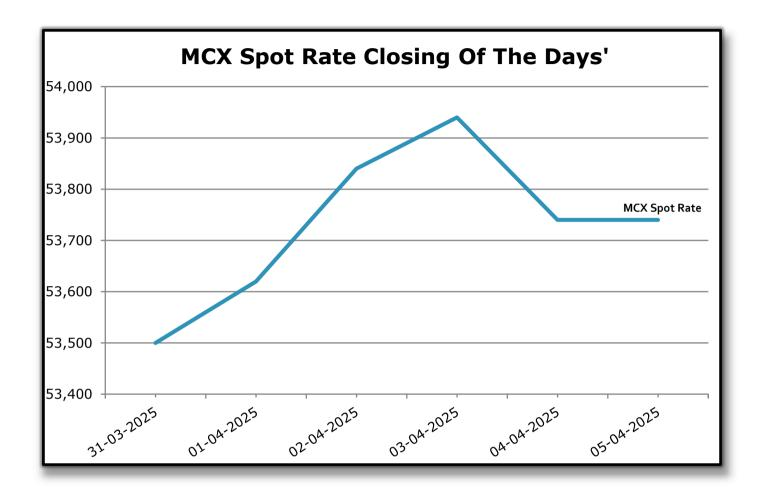


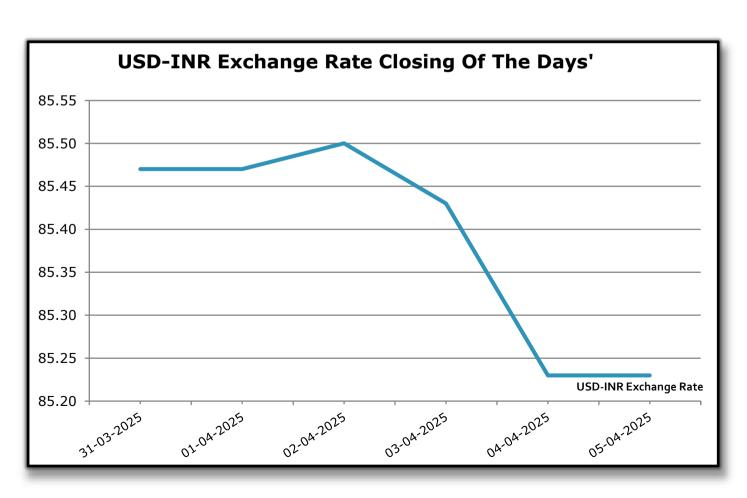




WEEKLY REPORT

05-Apr-2025

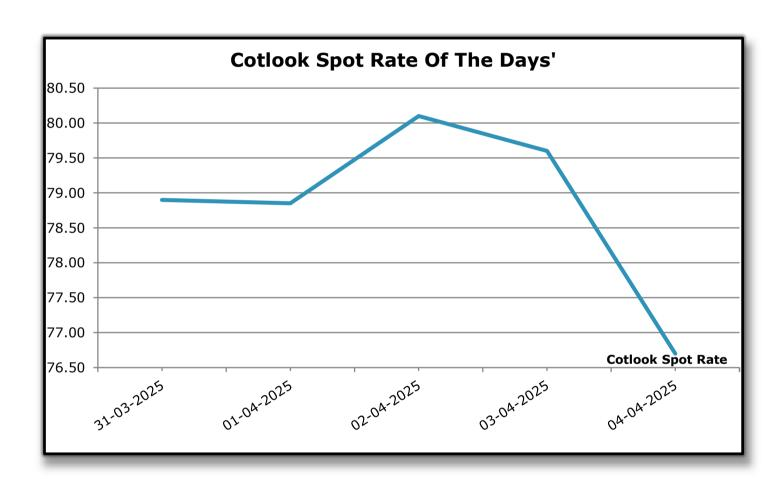


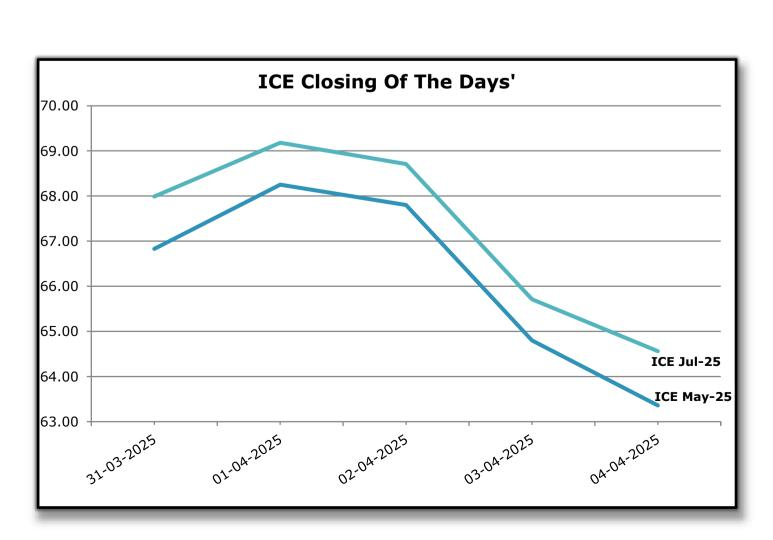




WEEKLY REPORT 05-Apr-2025

Foreign Indices					
Date	Cotlook	10	CE		
	Spot Rate	May-25	Jul-25		
31-03-2025	78.90	66.83	67.99		
01-04-2025	78.85	68.25	69.18		
02-04-2025	80.10	67.80	68.71		
03-04-2025	79.60	64.80	65.71		
04-04-2025	76.70	63.36	64.56		

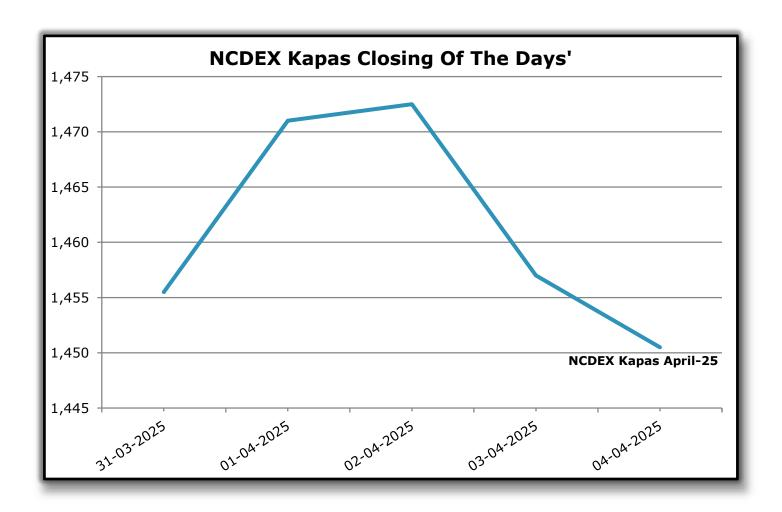






WEEKLY REPORT 05-Apr-2025

Indian Indices				
Data	NCDEX Kapas			
Date	April-25			
31-03-2025	1,455.50			
01-04-2025	1,471.00			
02-04-2025	1,472.50			
03-04-2025	1,457.00			
04-04-2025	1,450.50			

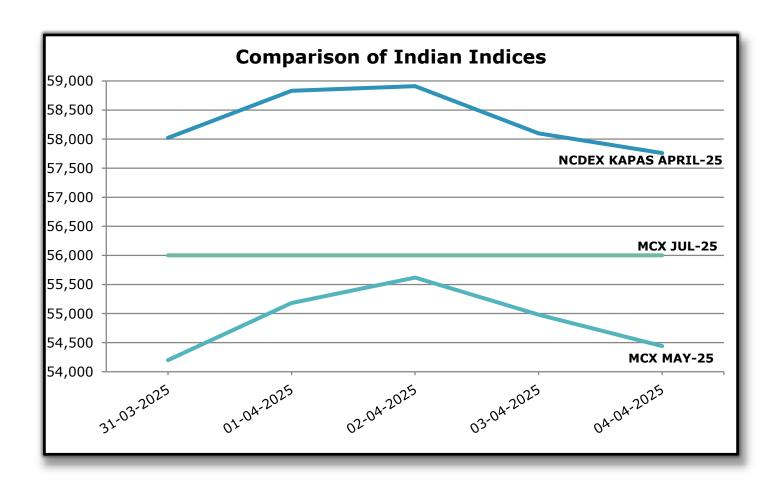




WEEKLY REPORT 05-Apr-2025

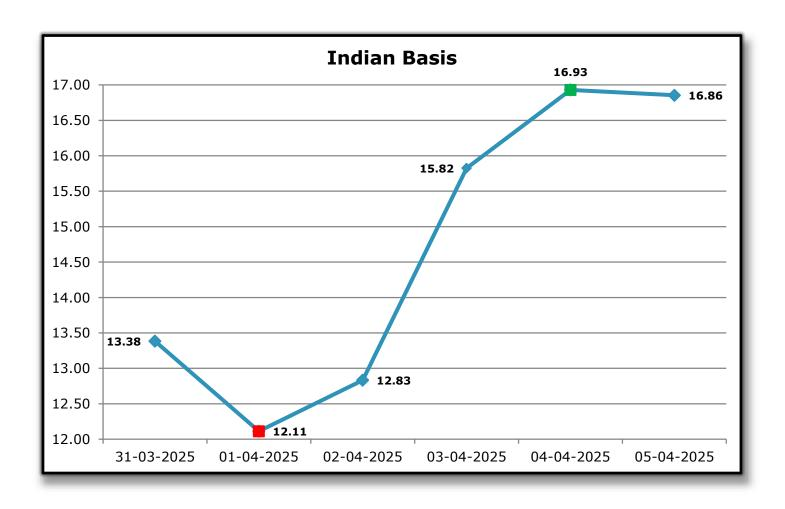
Indian Indices in Candy Rate						
Data	NCDEX Kapas	М	СХ			
Date	April-25	May-25	Jul-25			
31-03-2025	58,020	54,200	56,000			
01-04-2025	58,831	55,180	56,000			
02-04-2025	58,909	55,620	56,000			
03-04-2025	58,099	54,980	56,000			
04-04-2025	57,759	54,440	56,000			

Remark :- For NCDEX Kapas we have taken seed rate 600/20 Kg to convert in Candy.





Indian Basis						
DATE	29 MM	USD-INR	CENTS/LB	ICE MAY	BASIS	
31-03-2025	53,750	85.47	80.21	66.83	13.38	
01-04-2025	53,850	85.47	80.36	68.25	12.11	
02-04-2025	54,050	85.50	80.63	67.80	12.83	
03-04-2025	54,000	85.43	80.62	64.80	15.82	
04-04-2025	53,650	85.23	80.29	63.36	16.93	
05-04-2025	53,600	85.23	80.22	63.36	16.86	





WEEKLY REPORT

05-Apr-2025

IN THE WEEK AHEAD

- Next week is another big week for the cotton market. USDA will release supply and demand estimates for April on Thursday, April 10, at 11:00 a.m. CST. There could be some increased market activity as May options expire on Friday, April 11.
- Economic risks will continue in the coming days. Next Thursday and Friday, we will get updated readings on inflation, and tariff policy.

One stop solution for all cotton related reports and information.

Visit https://www.gujcot.com. It's updated every day in real time.

You can view

- Gujarat Daily Spot Rate at 5:30 pm and Historical Data
- Gujarat Latest Pressing Report and Historical Data
- Cotton Advisory Board Balance sheet and Area, Production, Yield reports from cotton season 1991-1992 to till date estimate available from Menu->Reports
- All Historical Gujcot Weekly Reports Menu->Reports
- All India Cotton Sowing data
- Gujarat Cotton Sowing District wise Report
- US Export Sales Report
- US Crop Progress Report
- International Cotton Indices and Spot Rates.
- USDA WASDE Report
- ICE Cotton On Call Report
- And All other National & International reports and upcoming events

Report Sponsors:

Click on Sponsor's Logo to visit Sponsor's Website



Report prepared by

Kalpesh Patel

Manager

Gujcot Trade Association